FAULTIMATE ADAPTIVE ILLUMINATION


WHITE-LIGHT PRODUCT RANGE

The RL150 is the latest generation of the RAYLUX series, **designed specifically to work in conjunction with dome cameras.** RL150 provides World class performance, long life and zero maintenance. RL150 incorporates the very latest surface mount LED's to deliver excellent night-time pictures with improved optical output and outstanding reliability.

Ultimate Adaptive Illumination[™] provides maximum flexibility to alter the angle of illumination on site to suit specific security needs. RAYLUX illuminators are also purpose designed to provide even output illumination.

Each unit is fitted with Active LED Life Control to carefully control LED output, delivering consistent illumination power and a projected working life of 10 years.

RAYLUX illuminators are supplied with bracket and power supply. Control features on the power supply include adjustable power output, photocell and telemetry control. RL150 is suitable for all low light installations using colour cameras.





POWERFUL

- Distances up to 150m (492ft)
- PLATINUM[®] LED technology
- 180° coverage up to 32m (105ft)
- 360° coverage with only 2 units

FLEXIBLE

- Ultimate Adaptive Illumination™
- Various Angles (10° to 180°+)
- Fully Controllable Power Supply

RELIABLE

- 10 year life
- Active LED Life Control
- Vandal Resistant

CONTROLLED

- Excellent Colour Rendition
- Even Output Illumination
- Low Running Costs







ADAPTIVE ILLUMINATION[™]

Designed for RAYMAX Infra-Red and RAYLUX White-Light illuminators, Adaptive Illumination™ allows the installer to adjust the angle of the light projection from a single unit to fit the specific demands of any installation. Adjustment is guick and convenient and any angle up to 180 degrees (depending on model) is easily selectable. Adaptive Illumination is patent pending technology available exclusively from Raytec.



ACTIVE LED LIFE CONTROL

All Raytec illuminators employ cutting edge materials science techniques to improve thermal efficiency throughout the unit and ensure continuity of LED power. The New Advanced Cool Running™ system draws heat away from the LEDs, shielding the LED from abnormal stress, and allows Raytec LED products to deliver outstanding performance and consistency of illumination throughout the operational life of the illuminator.



PLATINUM ADVANCED SMT LED TECHNOLOGY

PLATINUM illuminators integrate cutting-edge SMT LED technology, light intensification miniature optics and an enhanced Cool Running™ thermal management system into a single high performance LED. The result is World leading power, reliability and flexibility.



VANDAL RESISTANT

The polycarbonate lens design protects against severe blows from crowbars, baseball bats and can even withstand successive shots from air pistols and rifles (range dependant).



ENERGY SAVING

All Raytec illuminators use high efficiency LED's and advanced control methods to deliver extremely low electrical consumption. Raytec illuminators are energy saving and deliver huge savings in running costs compared to traditional bulb illuminators.



HIGH DEFINITION LIGHTING

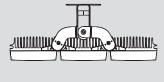
High Definition Lighting allows cameras to provide crystal clear, high signal images during the hours of darkness. The breakthrough in HD lighting is made possible with Raytec's high power LED technology delivering increased power on scene.

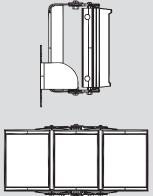
5 YEAR WARRANTY

the CCTV lighting industry. Raytec illuminators provide guaranteed long life!



TECHNICAL SPECIFICATIONS





ILLUMINATOR

Max Distance:	up to 150m (492ft)	
Angle:	Various - See Part Codes	
Optics:	SMT LED's	
Consumption:	75W max	
Voltage:	14V current controlled	
Weight:	3.75kg (8.3lbs)	
Environmental:	IP66	
Temp Range:	-50 to +50°C (-58 to 122°F)	
Cable Length:	2.5m	
Colour:	Silver	
Wavelength:	White-Light	
Dimensions:	315 x 135 x 55mm 12" x 5" x 2" approx	

BRACKETRY

U Bracket and Adaptive Illumination bracket included. PB-360 Pole Bracket - 360° to mount up to 4 units PB-180 Pole Bracket - 180° to mount up to 2 units

POWER SUPPLY

Input: Output: Temperature: Weight: Dimensions:

Universal 100-240V AC auto-sensing 120W max -50 to +50°C (-58 to 122°F) 2.4kg (5.3lbs) 240mm x 160mm x 81mm

9" x 6" x 3" approx

Standard PSU (included)

Adjustable photocell Adjustable power output for IR Telemetry Control

Premium PSU (add ~PR to part code) All standard PSU reatures PLUS Photocell following contact for switching of dual mode cameras 12V dc output to power cameras

Pulsed PSU (add ~PU to part code) To pulse Raytec lights in sync with cameras Power Adjustment Video In and Video Out connections to sync light and 12V dc output to power cameras

PART CODES & DISTANCES

RL150-AI-10 RL150-AI-30 RL150-AI-50 RAYLUX 150, 10-30 degree RAYLUX 150, 30-90 degree RAYLUX 150, 50-180 degree

AI, White-Light + PSI AI, White-Light + PSI AI, White-Light + PSI

NARROW ANGLE WIDE ANGLE

U	150m (492ft)	84m (276ft)
U	80m (262ft)	46m (151ft)
U	55m (180ft)	32m (105ft)



Europe / Middle East: Tel: +44 (0) 1670 520055 Americas (Toll Free): Tel: +1 888 505 8335

Email: sales@rayteccctv.com Email: ussales@rayteccctv.com Web: www.rayteccctv.com